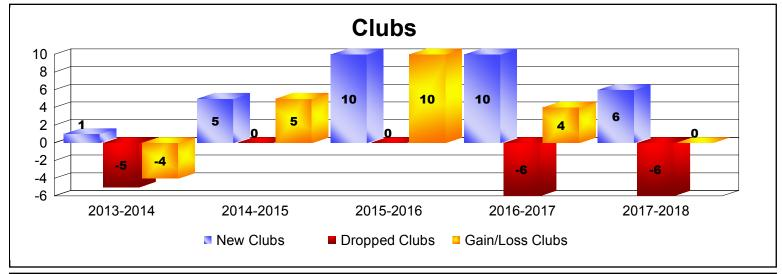
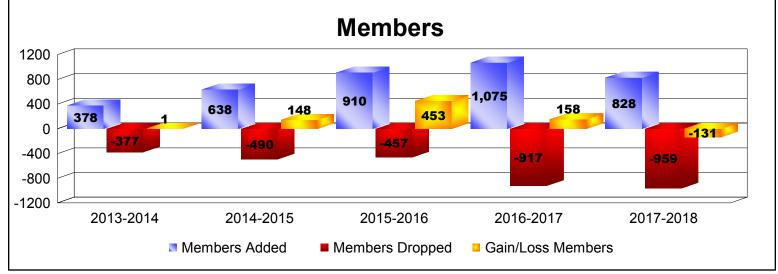
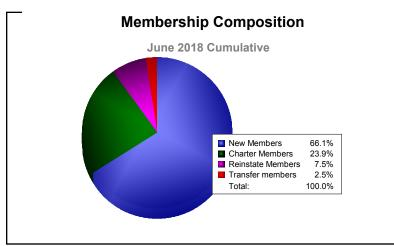
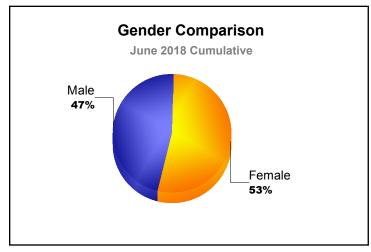
District H 1 As of June 2018 Cumulative

Year	New Clubs	Dropped Clubs	Gain/ Loss Clubs	New Members	Charter Members	Reinstate Members	Transfer Members	Total Member Added	Total Members Dropped	Gain/ Loss Members
2013-2014	1	-5	-4	235	73	63	7	378	-377	1
2014-2015	5	0	5	393	173	70	2	638	-490	148
2015-2016	10	0	10	525	295	88	2	910	-457	453
2016-2017	10	-6	4	696	279	90	10	1075	-917	158
2017-2018	6	-6	0	547	198	62	21	828	-959	-131
Average	6	-3	3	479	204	75	8	766	-640	126









MBR0065 Page 1 of 1 8/27/2018 9:21:47AM